Reading Workshop

Guide for Parents/Carers

Yrs 4, 5 & 6

Why reading is important?

"Children who enjoy reading and think positively about reading have on average much higher mental well being than those of their peers."

Golf and Clark Sept 2018

'Reading introduces young people to new vocabulary, new ideas and experiences beyond their own, enabling them to better understand and absorb new information and concepts across the curriculum.'

Sullivan and Brown 2013

'Reading for enjoyment is positively associated with higher attainment at school, a wider general knowledge and a better understanding of culture in general'

Brunner 1996

00000000000

'Young people who enjoy reading very much are nearly five times as likely to read above the expected level for their age compared with young people who do not enjoy reading at all.

National Literacy Trust, 2012

Working Together



Aims of this presentation

The Reading Useful Links Helping Your Child **Process** and resources Sharing the journey Useful strategies for Links and resources for that your children make supporting your children making reading fun to becoming a fluent when reading at home. and enjoyable for you and confident reader. and your child.

Reading is difficult!!

THE MANY STRANDS THAT ARE WOVEN INTO SKILLED READING



BACKGROUND KNOWLEDGE (facts, concepts, etc.)

VOCABULARY (breadth, precision, links, etc.)

LANGUAGE STRUCTURES (syntax, semantics, etc.)

VERBAL REASONING (inference, metaphor, etc.)

LITERACY KNOWLEDGE (print concepts, genres, etc.)

SKILLED READING:

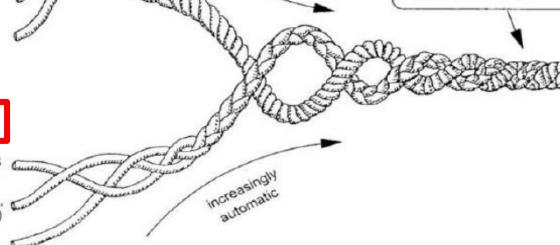
Fluent execution and coordination of word recognition and text comprehension.

WORD RECOGNITION

PHONOLOGICAL AWARENESS (syllables, phonemes, etc.)

DECODING (alphabetic principle, spelling-sound correspondences)

SIGHT RECOGNITION (of familiar words)



So what is 'word recognition and 'language comprehension'?

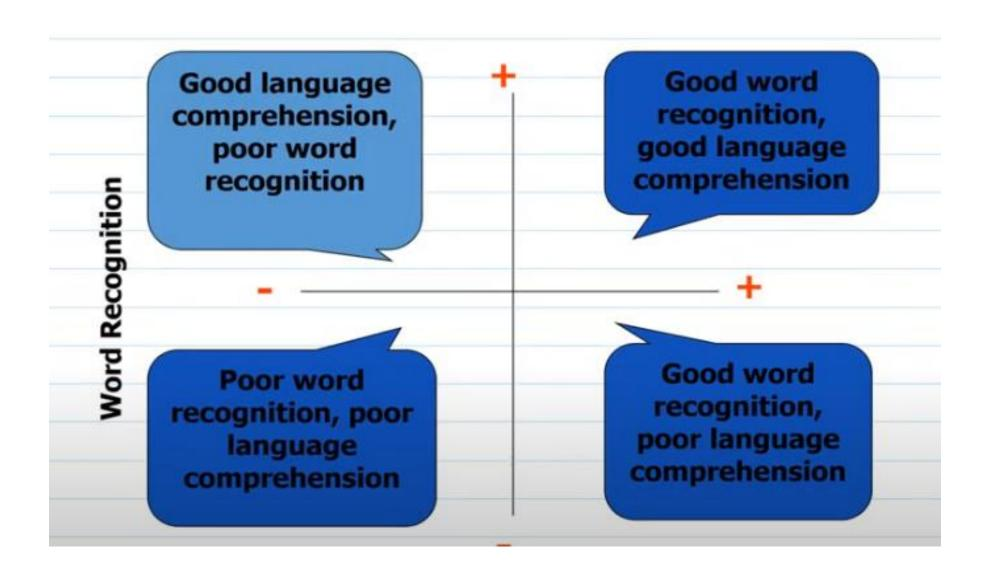
Someone has been eating my porridge.

Can you read this sentence?

Can you answer the question - 'How did little bear feel?

What did you use to answer the questions above?			
Word Recognition	Language Comprehension		
Phonics, decoding, sight recognition	Background knowledge, vocabulary, verbal reasoning, language structures, literacy knowledge		

A successful reader



The reading Journey



+

Background knowledge Relate to what you know, connect to another text, personal experience or book or film

"Is this like when....?"

"This reminds me of that book/time/film...."

"I remember a time I did.....

Predict	Clarify		
I predict	Try sounding it out (if word)		
I thinkbecause	Try breaking it down		
I supposebecause	Try reading ahead to see if you work		
I will learnbecause	it out		
	Think of another word that might fit		
	Try re-reading the paragraph		
Question	Summarise		
Ask questions as you read	Use your own idea words,		
Ask questions that have answers in	summarise main points from the text		
the text: Who? What? Where?	in order		
Why? How?	This text is about		
Asked question that can be inferred	This part is about		
	First, Next, Finally		

The Race

It was the final lap of the race. The sixty-sixth lap of hair-raising, one hundred miles per hour madness. John was all set for the victory. Around the final bend he came, then bang...

Everything stopped. John could see the flashes of red, green and blue flying past and on to the finish line. He placed his head in his hands and sighed.

How is John feeling at the end of this story? Why would he be feeling that way?

twinkl.co.uk

Inference through Images



Let's talk...

What time of day is it and how do you know?

How do you think the people are feeling?

What do you think the people in this image be wearing?

What do you think the people in this picture might be saying?

Would people bring their pets to this event?

think...beca use...

Our reading scheme

Lilac	Age: 3-4	Year: Nursery		
Pink	Age: 4-5	Reception		
Red	Age: 1 5	Reception		
Year 1 Bands-in order of difficulty				
Yellow	Age: 5-6	Year: 1		
Blue	Age: 5-6	Year: 1		
Green	Age: 5-6	Year: 1		
Year 2 Bands-in order of difficulty				
Orange	Age: 6-7	Year 1& 2 Transition		
Turquoise	Age: 6-7	Year 2		
Purple	Age: 6-7	Year 2		
Gold	Age: 6-7	Year 2		

White	Age: 6-8	Year: 2/3
Lime	Age: 6-8	Year: 2/3
Brown	Age: 7-8	Year: 3
Grey	Age: 8-9	Year: 4
Dark Blue	Age: 9-10	Year: 5
Dark Red	Age: 10-11	Year: 6

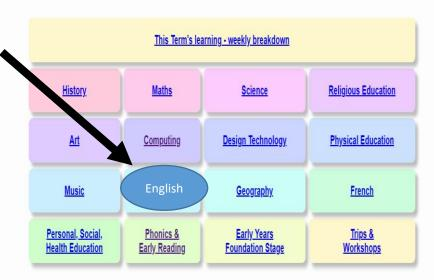
Use the Herrick website



Our Curriculum Intent

Curriculum

What does your child learn at school each day? Find information about our curriculum subjects here. 'Learning Never Stops!' and it begins as soon as children begin their Herrick journey in Nursery. We also place great importance on our children having experiences beyond the school gates.



Curriculum: English =

Welcome to our English curriculum page. Here you will find all sorts of important information about how we teach English across our school. You will also find a number of useful resources that we use to show how our children learn the necessary skills and knowledge in order to become successful communicators, writers and readers.

English Curriculum Statement

Developing language and Oracy is at the heart of our curriculum. Throughout their educational journey, from Nursery to Year 6, children are provided with opportunities to learn and embed ambitious language, enabling them to confidently articulate using effective vocabulary in communicating their learning, thoughts and opinions.

Our core vision is that by the end of Primary School, all our children will become courageous, resilient and world-class communicators and ready for the next stage of their education.

Click to read our full 'English Curriculum Statement' ... - Our vision for English at Herrick

Whole School Overview

Topics covered across the school

Handwriting and Spelling General information on handwriting and spelling

Ochcrai information on handwriting and spelli

School Policies

<u>Literacy</u>, <u>reading</u>, <u>handwriting</u> and <u>spelling</u>

Reading

General information on reading

Ways to support reading at home

Helpful hints on supporting your child with their reading

Reading at home

Workshops, Book Club, resources, links, & questions to support your child when reading.

Year 1

Reading and Literacy Overview
Spelling Overview Pack


Year 2

Reading and Literacy Overview
Spelling Overview Pack

Year 3


Reading and Literacy Overview
Spelling Overview Pack

Reading Strategies




Reading Time

Set aside a regular time for reading in your family. As little as 10 minutes of free reading a day can help improve your child's skills and habits.




Book Cover- WDIKA

- Talk about the cover and read the title before you start reading a new book.
- This encourages interest and excitement. Ask your child if they think they may have read a similar book.



Punctuation Game




Check that your child pauses between sentences.

They reached the river crossing just after dawn had broken and found a sun-dappled space to sit, eat and rest a while before crossing the water into the part of the forest inhabited by outlaws. Robin stood and stretched before retrieving his pack, his quiver and his bow. "Come on!" he said to Will, who lay napping on the heather and he nudged him with the toe of his boot. "How much longer is it?" said Will screwing up his face and shielding his eyes from the low hanging sun, "we've been walking all night!"

Expression

Reading aloud
 "Oh No," she cried.
 "What happened?"



Read Aloud and make connections

- What do you know?
- What questions would you like to ask?
- What do you think is going to happen?

One night Burglar Bill is working in a little street behind the police station.

When he comes to the first house he climbs in through the bathroom window and shines his torch around.

'That's a nice toothbrush,' says Burglar Bill.
'I'll have that!' And he puts it into his sack.

When he comes to the second house he climbs in through the kitchen window and shines his torch around.


'That's a nice tin of beans,' says Burglar Bill.
'I'll have that!' And he puts it into his sack.

When he comes to the third house he climbs in through the bedroom window and shines his torch around.


"That's a nice hat and coat and pair of trousers and socks and shoes," says Burglar Bill. "I'll have them!" And he puts them into his sack.

New Morts

- Make a note of new or difficult words and look up in dictionary.
- Use the words in different sentences to ensure that they have fully understood the meaning of the word.



Learning to pronounce words



 Listen to stories on CDs. This helps improve pronunciation.

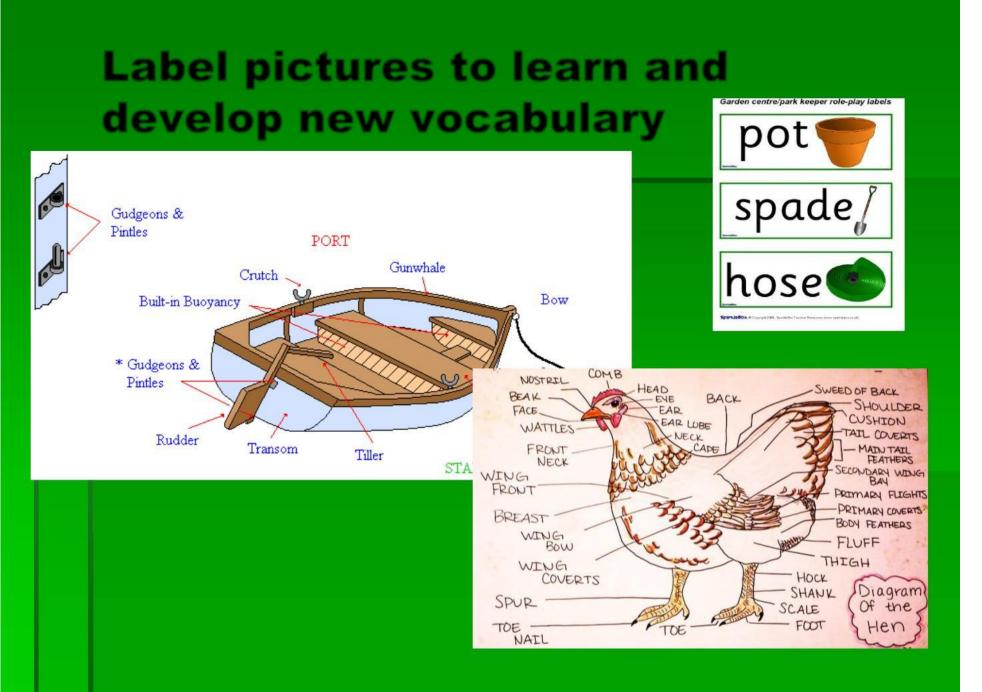
Look up pronunciation on Youtube Children need to be exposed to and understand synonyms in context of the text type.

ancient wrinkled

worn old wornout


raddled antique

motheaten



Literal Questions

- Where does the story take place?
- When did the story take place?
- What did he/she look like?
- Where did he/she live?
- Who are the key characters in the book?
- What happened in the story?
- Read the part that tells me......
- Which is your favourite part? Why? Which bit of the text shows this?
- Predict what you think is going to happen next. Why do you think this?



Go to Herrick Website – Curriculum-English – Reading at home (scroll down to the bottom)

Resources

- FBR Emily's Absurd Authors
- FBR Captain Bloodbucket's Treasure Hunt
- OBPB 2023 digital resources
- DBPB 2023 reading tips for families
- Qs Dave and Greta
- Qs Family Book Robinson
- Qs Small's Big Dream
- Qs When Ice Cream Had a Meltdown
- 🔁 Qs Yes You Can Cow
- Qs You Are 25% Banana

The links below take you to YouTube videos in a new browser window.

Starting to learn to read

- Things we can do at home
- Q Things we can do when we're out and about
- Things my child's school might be doing

Making early progress as a reader

- Q Things we can do at home
- Q Things we can do when we're out and about
- Things my child's school might be doing

Becoming a more confident reader

- Q Things we can do at home
- Q Things we can do when we're out and about
- Things my child's school might be doing

A fluent reader

- Q Things we can do at home
- Q Things we can do when we're out and about
- Things my child's school might be doing

Able to read, but doesn't like reading

- Things we can do at home
- Q Things we can do when we're out and about
- Q Things my child's school might be doing

Questionnaires

- Q Reading Questionnaire
- Q Book Review Questionnaire

Questions to support your child when reading =

Questions to ask before you read

- Can you look at the pictures and predict what you think will happen in this book?
- What makes you think that?
- · What characters do you think might be in our story?
- Do you think there will be a problem in this story? Why or why not?
- Does the topic/story relate to you or your family? How?





To give each and everyone a chance

'learning never stops'